A HOMEOWNER'S GUIDE TO



The more you know about your fuel, the better you'll feel



You may have lived in an Oilheated home for years, or you may be having your first experience with Oilheat. Either way, you'll find the material in this guide helpful — and perhaps even a little surprising. As an Oilheat

consumer, you can rest assured that the fuel used to heat your home

is safe, clean, efficient and versatile. And thanks to ongoing scientific research and technological advancements, it's getting better all the time.

Knowing the facts about oil will help you make educated decisions, save money and keep your home as comfortable as possible. With that in mind, please look to the Oilheat dealers in your area as a source for information and help. It would be their pleasure to answer any questions you may have after reading this guide.

Five fast facts about Oilheat

- 1. There are approximately 7 million Oilheated homes in the U.S.; 300,000 Oilheated homes were built during the past decade alone.
- 2. The efficiency levels of Oilheat systems can exceed 95% (see page 3).
- **3.** Today's home is heated with Bioheat[®] fuel, a blend of ultra-low sulfur heating oil and renewable biodiesel, making it cleaner than ever (see pages 3 and 4).
- **4.** For every gallon of oil burned, 120,000-140,000 BTUs are generated (see page 5).
- Many oil companies offer 24/7 emergency service and preventive maintenance to ensure heating equipment performance in harsh weather conditions (see page 14).

New advances raise efficiency and lower consumer costs

Q: Is Oilheat an efficient way to heat the home?

A: Yes, Oilheat has always provided efficient and affordable warmth, and it's gotten even better in recent years. Most of today's oilfired systems display the U.S. Department of Energy's ENERGY STAR[®] label, which signifies that they are technologically advanced and clean-burning, with

near-zero emissions levels. Some Oilheat systems have efficiency ratings that exceed 95%, and all Oilheat systems are compatible with clean, green Bioheat[®] fuel.



Q: What is Bioheat[®] fuel?

A: Bioheat® fuel is the evolution of Oilheat. It's a blend of conventional Oilheat with biodiesel, a renewable energy resource made domestically from soybean oil and other natural sources. Bioheat® fuel typically consists of 2%-20% biodiesel; blends with a 2% biodiesel content are referred to as B2, blends with a 5% biodiesel content are referred to as B5.







Cleaner Than Ever

Q: I heard that Oilheat isn't clean. What's the truth?

A: Just like old cars, older heating systems produced undesirable levels of combusition emissions. But today's Oilheat technology has been tested by the U.S. Department of Energy's Brookhaven National Laboratory and has been found to emit virtually no smoke. That's because today's Oilheat systems can achieve annual fuel utilization efficiency (AFUE) ratings of 95% or higher. That's one reason Oilheat emissions aren't even regulated by the Federal Clean Air Act. And even with old systems, annual tune-ups and preventive maintenance can reduce emissions and improve equipment efficiency.





Sometimes people see dark spots or streaks on the walls of Oilheated homes and erroneously assume they are caused by soot from the heating system. These marks are typically created by common household dust that has been "baked on" walls and other surfaces near vents, radiators or baseboards. To prevent these streaks and spots, dust around baseboards, vents or radiators, especially during the heating season.


Looking at Fuel Prices

Q: Is heating oil a good value?

A: Yes, heating oil is a commodity traded on the open market, so you can expect occasional blips — both up and down — in the price. Heating power is typically measured in British thermal units or BTUs, and for every gallon of oil burned, 120,000–140,000 BTUs are generated. That's more than enough to keep you comfortable through the coldest winters.

Competition among local Oilheat companies plays a big role in giving homeowners more choices and better value.

Also, the United States continues to produce more and more crude oil while cutting imports. In addition, biodiesel production continues to grow, creating even more supply for homeowners. Furthermore, as Oilheat system technology continues to improve, less and less fuel is required to provide more and more heat.



Abundant supplies

Q: Should I be concerned about heating oil supplies?

A: Not at all — the United States has a Strategic Petroleum Reserve with a capacity of 727 million barrels, the world's largest emergency oil stockpile. The country also maintains a one-million barrel heating oil reserve. There are over 50 oil-producing countries in the world, and the U.S. is not dependent on any one country or region for its heating oil supply. Thanks to advancements in drilling technology and increased production from shale and other tight rock formations in North Dakota and Texas, U.S. domestic crude oil production has reached its highest levels in decades.

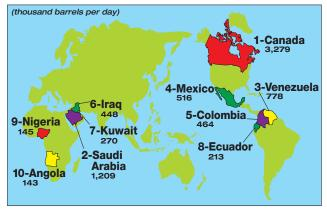
Q: Where in the world does our oil come from?

- A: According to the U.S. Energy Information Administration, in October 2013, for the first time since 1995, the U.S. produced more crude oil then it imported. The top five oil-producing states, measured by thousands of barrels per day, for the month of September 2016.
 - Texas (3,163)
 - North Dakota (962)
 - California (511)
 - Alaska (452)
 - Oklahoma (415)



Crude Oil Imports Top 10 Countries, Sept. 2016

(According to the U.S. Energy Information Administration)



Made in the USA



- The U.S. is one of the world's leading oil producers
- The U.S. produces more crude oil than it imports
- Domestic oil production is expected to continue rising for the foreseeable future
- Thanks to ultra-low sulfur and Bioheat[®] blends, home heating oil is cleaner than ever
- Bioheat[®] fuel is produced in America using domestic feedstocks
- The abundance of locally owned full-service dealers means you are free to choose the supplier whose pricing, services and programs you are most comfortable with



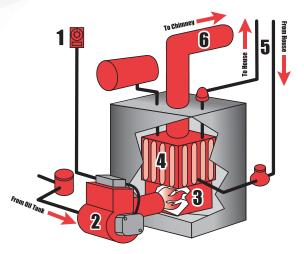
... and easy deliveries

Q: What's the easiest way to get a delivery?

A: The easiest way to get heating oil is through automatic delivery. The Oilheat company watches daily temperatures to keep track of how cold the weather has been and calculates an individual burn rate for each customer. This lets the company know just when a customer will need a delivery, long before most people would know it themselves.

Automatic delivery provides peace of mind, because the homeowner doesn't have to think twice about how much fuel is in the tank.

How Does an Oilheat System Work?

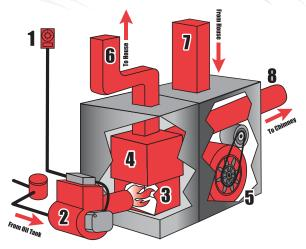


Hot Water System

- 1 Your thermostat senses that the room's temperature has fallen below the designated setting. In response, it sends a signal to the controls on the oil burner.
- 2 Oil is then pumped to the burner. The nozzle on the burner converts the oil into a fine mist, which is then sent to the combustion chamber.
- **3** Inside the combustion chamber, the fine mist is mixed with air and ignited, which causes the chamber to get extremely hot.
- 4 Water is heated as it circulates around the combustion chamber, and is then pumped throughout the baseboard heaters of the home. This results in warmth issuing from the baseboard heaters.
- 5 As the water circulates and begins to cool, it cycles back to the boiler and is heated again and again, until the designated thermostat temperature is maintained.*
- 6 Combustion emissions from the burner are sent through the flue pipe and out the chimney, leaving the home altogether.

*Note: In a steam system, steam is generated instead of hot water. The steam rises to the radiators and automatically circulates. If water levels drop, there is an automatic low water cutoff to protect the boiler.

The information contained in these two pages is a great reference tool for you. Individual systems may vary from the pictures presented below, but the underlying concepts will always remain the same.



Hot Air System

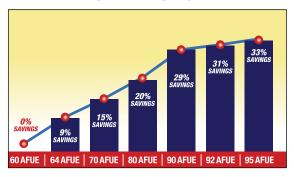
- 1 Your thermostat senses that the room's temperature has fallen below the designated setting. In response, it sends a signal to the controls on the oil burner.
- 2 Oil is then pumped to the burner. The nozzle on the burner converts the oil into a fine mist, which is then sent to the combustion chamber.
- **3,4** Inside the combustion chamber, the fine mist is mixed with air and then ignited, which causes the chamber to get extremely hot.
- **5,6,7** The furnace's heat exchanger warms the air from the house. This warm air is then propelled by a blower through the home's ducts.
- 8 Combustion emissions from the system are sent through the flue pipe and out the chimney, leaving the home altogether. None of this air enters the house.

Upgrading to a lean, clean modern machine

Q: What if my home heating system is really old?

A: An old Oilheat system is no different than any other outdated system, regardless of the fuel used. Old systems can generate high fuel bills but can easily be replaced with new Oilheat technology. The Consumer Energy Council of America concluded that changing fuel sources makes "no economic sense" and a better investment would be to upgrade older equipment in order to improve efficiency.

Upgrading to a new Oilheat system pays



Q: How do I know if a system should be replaced?

A: Oilheat systems typically last 30 years and longer. However, the older and less efficient the system, the greater the gain in efficiency and cleanliness through upgrading. Many Oilheat dealers perform low or no-cost equipment evaluations that will help determine if a heating system needs to be replaced.



Size Matters

Modern Oilheat systems are smaller, cleaner and more efficient than ever.

Q: Besides a total replacement, are there low-cost ways to improve an Oilheat system's efficiency?

A: Yes. A professional tune-up once a year can increase efficiency by as much as 10%. Homeowners can also improve efficiency – by as much as 25% – if they replace an old burner with a modern, flame-retention burner rather than the entire furnace or boiler. This is a modest investment with a rapid payback. It is estimated that flame-retention burners have saved homeowners millions of dollars in fuel costs and conserved more than six billion gallons of oil.

Oilheat gives you all the hot water you need

Oilheat is a great way to heat water. This is especially important to growing families whose dishwashers. washing machines and showers always seem to be running. With the rapid recovery rates of oil-fired water heaters. it's unlikely that you will run out of



hot water – and you'll save money, too! Contact a local Oilheat company to find out which water heating option is best for you.

The Truth About Tanks

"I love the house, but what about the oil tank?"

There are lots of misconceptions about oil tanks. Tanks can last for decades without needing replacement. When the time comes for replacement, there are many new options that can be beneficial.

- With an oil storage tank on the property, you always have supply on hand.
- With a tank, you pay for the fuel you are delivered no estimates, no questions.
- Advances in technology have resulted in the manufacture of tanks made from corrosionresistant materials such as fiberglass. When properly installed and maintained, today's average oil tank can last for many decades.

If you have more questions, call a local Oilheat company. They will be able to address any concerns you may have.





Customized storage solutions

Several options are available if you plan to renovate and want to save space.

- Today's aboveground tanks are relatively small (275 gallons) and they can be customized for hard-to-fit places. For example, a vertical tank can be installed in small or unusual-shaped spaces in a basement or garage. Tanks can also be installed outside the home and hidden in a tank enclosure, like the one pictured above.
- You can also upgrade an old buried tank with a modern one. These new units are guaranteed to be corrosion resistant. If you decide on replacing an underground tank, contact a local Oilheat company to find out about your best options.





An oil tank on your property puts you in control of your comfort. The storage tank allows you to have an adequate supply of heating oil ready for use with the arrival of cold weather. Many Oilheat dealers offer the option of automatic delivery. By tracking the weather and each customer's fuel consumption, they can refill the tank before the fuel level gets too low. You never need to think about it.

Service and Safety

Oilheat companies pride themselves on delivering peace of mind and responsive service to their customers. Consider the following:

- Many dealers offer 24/7 emergency service.
- Oilheat users gave their oil companies an average rating of 94% for friendly and fast service in a recent national survey.



- Oilheat companies aren't large monopolies, so you can choose a company that best suits your needs. Most Oilheat dealers are locally owned and operated with deep roots in their communities.
- Heating oil cannot explode. If you dropped a lit match into a barrel of heating oil, the match would go out as if you dropped it in water. Oil must be turned into a fine-particle mist before it will ignite and burn, typically at a temperature of 130°-140°.

Tips for added efficiency and convenience

When your home is heated by clean, renewable Bioheat[®] fuel or Oilheat, you can be confident that your heating fuel produces near-zero emissions and has virtually no negative impact on the environment. That being said, here are several tips to improve your home comfort and heating efficiency even further:

- Schedule a heating system tune-up before the cold season arrives. Regular maintenance can reduce heating oil consumption by 5 percent or more.
- Have a programmable thermostat installed.
 When properly used, it can reduce annual energy expenses by up to \$100.
- Insulate thoroughly to cut your heating and cooling costs by as much as 15 percent.
- Take advantage of Oilheat's versatility. Home heating oil is now used in radiant floor heating systems, to warm pools and spas, and even to melt snow from driveways.
- If you plan to add a room or renovate, contact your local home heating company. The people there may know about options that a typical contractor is not familiar with.
- When purchasing new appliances, look for the ENERGY STAR[®] label. ENERGY STARdesignated appliances are energy efficient and environmentally friendly.



If you have trouble getting heat, follow these steps.

- See if the oil burner switch is on
- Check your thermostat. Make sure that it's set above room temperature
- Check fuses and/or circuit breakers.
- Check your oil tank to see if you have fuel.
- Press the reset button on the burner relay once only.

If, after these steps, your heating system still hasn't come on, call your Oilheat company.



NOR

Energy Coalition

www.AmericanEnergyCoalition.org

© 2017 American Energy Coalition © 2017 NORA